

# HQ2506 2.5 - 6 GHz 3 dB 90° Hybrid

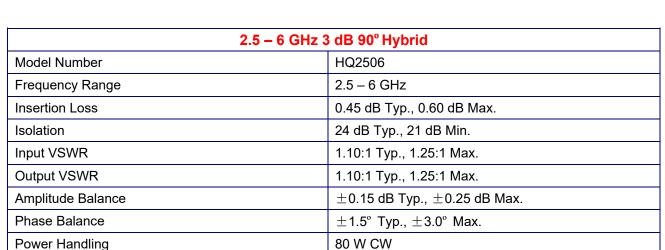
#### **FEATURES**

- Low VSWR
- Low Insertion Loss
- High Isolation
- Excellent Amplitude & Phase Tracking

## **SPECIFICATIONS**

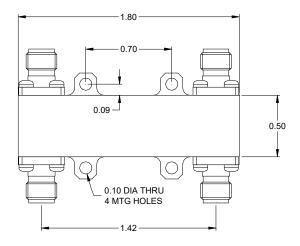
Impedance

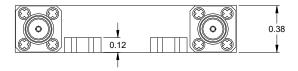
Connector Type



50Ω

**SMA Female** 





Design to meet the following environmental specifications: (verification optional)

- 1. Operating Temp: -55°C to +85°C
- 2. Storage Temp: -65°C to +125°C
- 3. Shock: MIL-STD-202F, M213, Cond B
- 4. Altitude: MIL-STD-202F, M105, Cond B
- 5. Vibration: MIL-STD-202F, M204, Cond B
- 6. Thermal Shock: MIL-STD-202F, M107, Cond A
- 7. Temp. Cycle: MIL-STD-202F, M105C, Cond D
- 8. Humidity: MIL-STD-202F, M103, Cond B (Optional with Hysol epoxy seal)

### Standard Finishing

Housing: Rugged Conductive Aluminum Housing Connector Housing: Passivated Stainless Steel Connector Center PIN: Beryllium copper, Gold plated

#### Note:

- 1. Insertion loss refers to the sum of the output power to the input power
- The amplitude balance is the path loss variation over the average value of both paths
- 3. Other connector combination is available on request
- Power handling is under the condition that all the outputs are connected to the loads with 1.25:1 or better VSWR and the unit is mounted with excellent heat sink